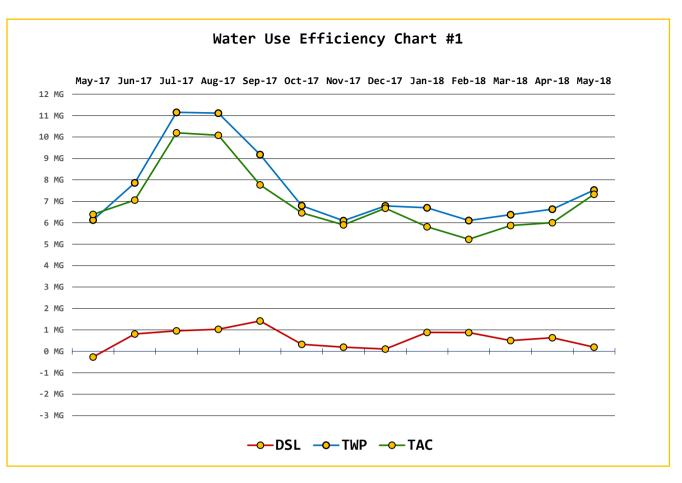
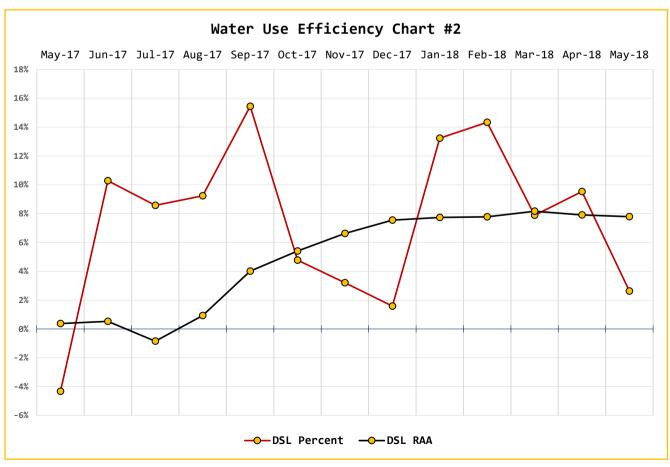
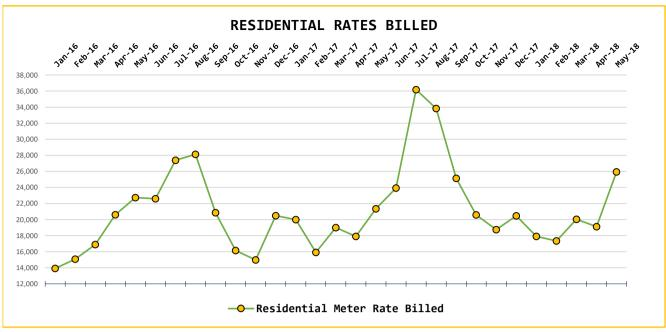


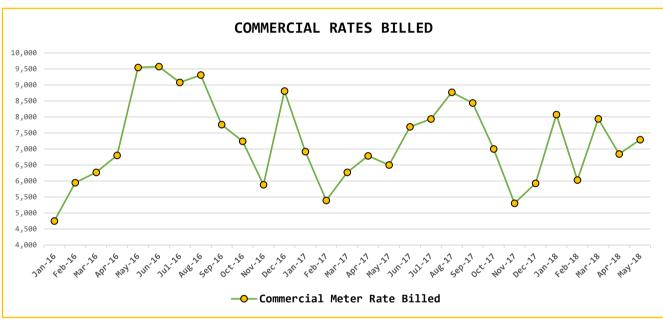
General Manager's Report

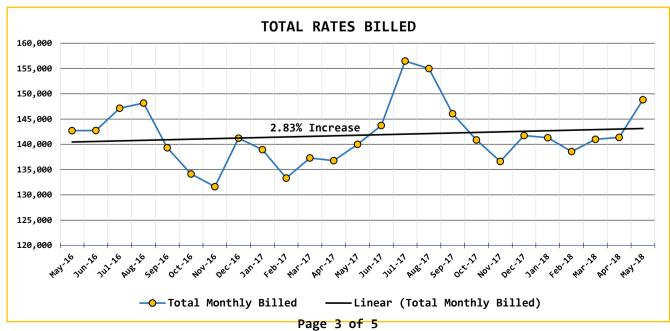
Report on	Water System Operations for:	J	lune,2018	
	Metering Period:	1-May-18	- THRU -	31-May-18
	Billing Period:	15-Jun-18	- THRU -	30-Jun-18
	Activity Period:	1-Jun-18	- THRU -	30-Jun-18
(MG= Million Gallons)	(Mg/L= milligrams per liter) (Ug/L= micrograms per liter)	(MCL= Maximum Con	taminant Level)	(c.f.= Cubic Feet)
	Total Water Pump From All Wells in	n Metering Period (TWP)	7.5236
	Total Water So	ld in Metering Perio	d =	7.1434
	Total Filter Plant Backwash Wat	er in Metering Perio	d 🔚	0.1569
	Total Water Main Flushing Wat	er in Metering Perio	d 🔚	0.0000
	Total Other Authorized Water U	se in Metering Perio	d 🔚	0.0254
Total Authorized Consumption in Metering Period (TAC)				7.3257
Total Distribution System Leakage in Metering Period (DSL)				0.1979
Percentage of DSL in Metering Period				2.6%
	12 Month	Running Total of TW	·	90.3780
	12 Month	Running Total of TAG	c	88.8548
	12 Month	Running Total of DS	L	7.3944
	12 Month Average	of Percentage of DS		7.8%
2,616	Residential Accounts	Paid Base Rates Tot	caling:	107,593.00
102		Paid Base Rates Tot		7,981.00
7,632	100 cf. Residential Consumption	at \$0.0325 p		25,949.00
	100 cf. Commercial Consumption	at \$0.0350 p	 	7,288.00
4	· ·	Paid Base Rates Tot		764.00
5,450.00	Surfside Contract + 0.00	Reimbursement	 	5,450.00
	J] Other]	Income:	4,363.00
	Total Amount Bi	lled in Billing Pe	riod	159,388.00
	Total Accoun	ts Past Due in Bill	ـــ ling Period	255
		mber of Properties	•	
Total Accounts Locked Off for being past due in Billing Peri				
	Total Number of Water Main Locates	Completed in Activ	vity Period	46
	Total Number of Water Quality (Complaints in Activ	vity Period	d 0
Total Number of Customer Service Calls in Activity Peri				46
	Total Number of Customer Valves	Installed in Activ	vity Period	d 0
	Total Number of New Services	Installed in Activ	vity Period	2
	Wat	er Quality Report ·	- Microbial	Good Bad
	Wat	Routine Colifor		
	Tn	vestigative Colifor		
		er Quality Report		
		Arsenic (RAA) (MCL		
	Weigardt Wellfield /			











07.13.2018 General Manager Report July, 2018

To:
Board of
Commissioners

From: William Neal, General Manager

DWSRF Loan Project Update

The contractor is working on punch list items. The punch list includes:

Installing the electrical controls for NWF well #1.

Moving the control antenna at the south wellfield from the roof of the building to the top of the water reservoir.

Replacing the well transducer on WWW Well #1.

Installing the NWF automatic generator transfer switch.

Repair or replace pump in NWF Well #5.

Program automatic valves on SWF filter backwash to open and close slower.

Provide training and Operation and Maintenance manuals for SWF treatment plant and telemetry.

The items the District is responsible for to complete the project is:

Have all of the new meters calibrated and certified by manufacture representative.

Insulate the exposed pipe on the south side of the NWF treatment plant

Disinfect and test NWF Well #1 when electrical controls are complete.

Various restoration and grading of disturbed areas.

Before we can close out the project all of the punch list items must be completed, the operations and maintenance manuals have been delivered and the employees have received training on the new equipment and telemetry. We will also be getting as built drawings from the engineer.

North Beach Water District

Tel 360.665.4144
Fax 360.665.4641

2212 272nd Street. Ocean Park, WA 98640

www.northbeachwater.com



2018 Capital Improvement Projects

South Wellfield Improvements

On Hold

North Wellfield Improvements

Design of the pump and dives is still in progress.

Emond Easement Improvements

Gray and Osborne surveyors have completed the field survey work. I will prepare a request for bids for in August.