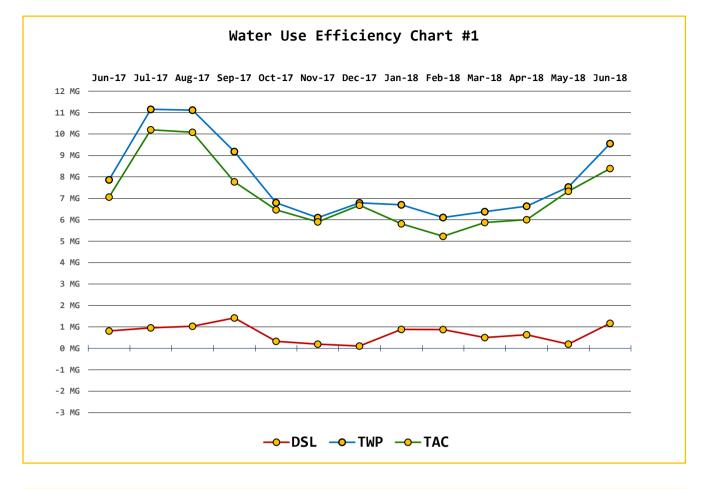
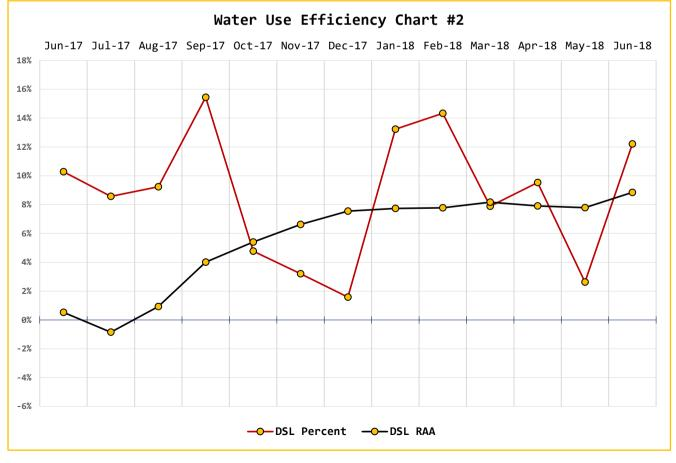
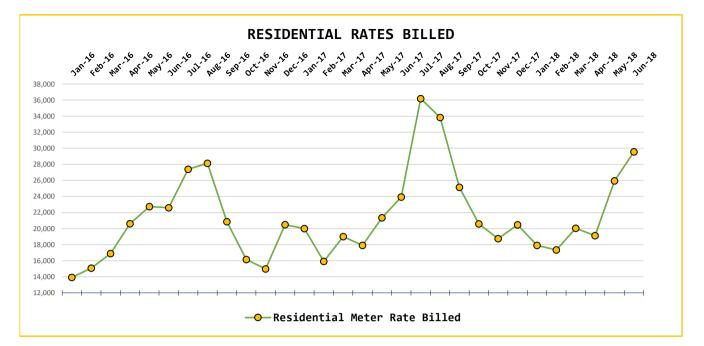


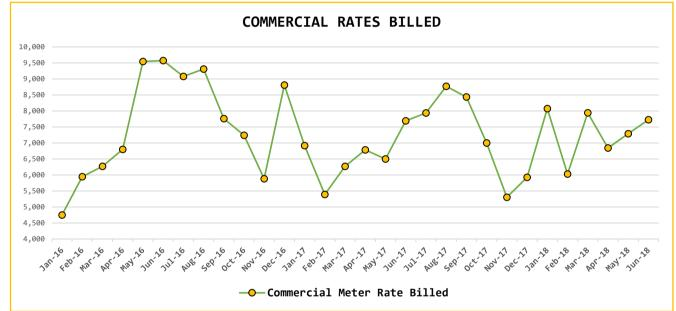
General Manager's Report

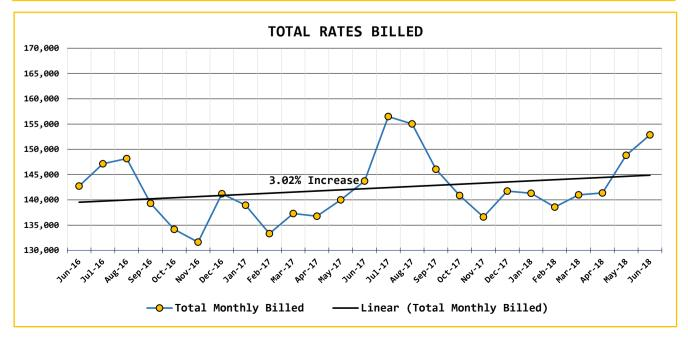
Report on W	ater System Operations for:	Α	August,2018			
	Metering Period:	1-Jun-18	- THRU -	30-Ju	n-18	
	Billing Period:	15-Jul-18	- THRU -	ւս- 30-Jul-18		
	Activity Period:	1-Jul-18	- THRU -	30-Ju	1-18	
G= Million Gallons)	(Mg/L= milligrams per liter) (Ug/L= micrograms per liter)	(MCL= Maximum Cor	ntaminant Level)	(c.f	:= Cubic Feet)	
	Total Water Pump From All Wells in Metering Period (TWP)			9.5547		
Total Water Sold in Metering Period			8.0579			
Total Filter Plant Backwash Water in Metering Period			od	0.2874		
Total Water Main Flushing Water in Metering Period			od	0.0000		
Total Other Authorized Water Use in Metering Period				0.0426		
Total Authorized Consumption in Metering Period (TAC)				8.3879		
Total Distribution System Leakage in Metering Period (DSL)				1.1667		
Percentage of DSL in Metering Period				12.2%		
12 Month Running Total of TWP				101.8655		
12 Month Running Total of TAC				92.7704		
12 Month Running Total of DSL			SL 🗌	9.0951		
	12 Month Average of Percentage of DSL			8.8%		
2,618	Residential Accounts	Paid Base Rates To	taling:	107,60	01.00	
102	Commercial Accounts	Paid Base Rates To	taling:	7,981.00		
8,694 10	ocf. Residential Consumption	at \$0.0325	per c.f.	29,50	29,560.00	
2,033 100	ocf. Commercial Consumption	at \$0.0350	per c.f.	7,72	25.00	
4	Fire-Flow Accounts Paid Base Rates Totaling:		taling:	764.00		
,450.00	.00 Surfside Contract + 347.00 Reimbursements =			5,797.00		
Other Income: Total Amount Billed in Billing Period				4,932.00		
				164,360.00		
Total Accounts Past Due in Billing Per			ling Perio	od 288		
Total Number of Properties with Lien				ns 32		
Total Accounts Locked Off for being past due in Billing Perio				od 5		
Total Number of Water Main Locates Completed in Activity Perio				.od 31		
	Total Number of Water Quality	Complaints in Acti	vity Perio	.od 7		
Total Number of Customer Service Calls in Activity Perio				.od 79		
Total Number of Customer Valves Installed in Activity Perio				.od O		
Total Number of New Services Installed in Activity Peri				.od 1		
	Wat	er Quality Report	- Microbia	1 Goo	d Bad	
	Routine Coliform Bacteria 9				0	
Investigative Coliform Bacter			a 0	0		
Water Quality Report - Inorgani				c mg/	L Comply	
North Wellfield Arsenic (RAA) (MCL 0.01 mg/L) 0.00	72 Yes	
Weigardt Wellfield Arsenic (RAA) (MCL 0.01 mg/L				L) 0.0070 Yes		











General Manager's Repot - August, 2018

DWSRF Loan Project Update

The contractor continues to work on punch list items.

- The electrical controls for the NWF were installed in July.
- The control antenna at the south wellfield was moved from the roof of the building to the top of the water reservoir in July.
- The Generator Automatic Transfer Switch was installed in July.
- The contractor has not replaced the well transducer on WWW Well #1.
- The contractor has not repaired or replaced the pump in the NWF Well #5.
- The automatic valves on the SWF filter backwash have not been reprogramed.
- The contractor and engineer need to supply Operation and Maintenance manuals for all new infrastructure.
- The contractor needs to provide training on specific infrastructure installed.

The items the District is responsible for to complete the project are:

- Disinfect and test NWF Well #1 complete
- Insulate exposed pipe on the south side of the NWF Treatment Plant complete
- Calibrate new meters pending
- Grading and road restoration NWF complete
- Paving the apron to the NWF Shop complete
- Finish grading and gravel Wiegardt Wellfield complete

Before we can close out the project all of the punch list items must be completed, the operations and maintenance manuals have been delivered and the employees have received training on the new equipment and telemetry.

2018 Capital Improvement Projects

South Wellfield Improvements - On Hold North Wellfield Improvements - In design stage Emond Easement Improvements - Out to bid