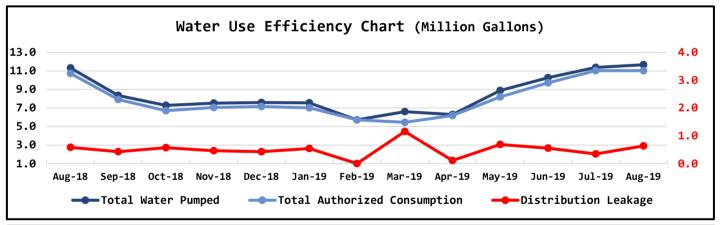
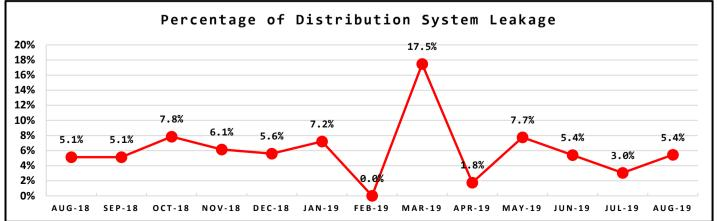
NORTH BEACH WATER DISTRICT GENERAL MANAGERS REPORT

FOR
September-2019

Metering Period			Water Production			
August 1, 2019	to	August 31	, 2019	NWF Master Meter	5.3914	mg
				SWF Master Meter	6.2781	mg
				Total Water Pumped	11.6695	mg
Metering Period		Water Consumption				
August 1, 2019	to	August 31	, 2019	Total Water Sold	9.7740	mg
	_			NWF Backwash	0.1326	mg
				SWF Backwash	1.0869	mg
				Distribution Flushing	0.0411	mg
			Tota	l Authorized Consumption	11.0346	mg
				Distribution Leakage	0.6349	mg
				Percent of DSL	5.4%	%

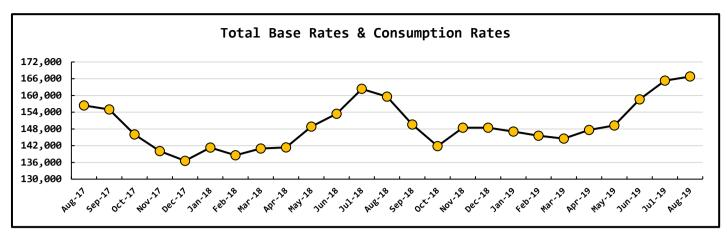


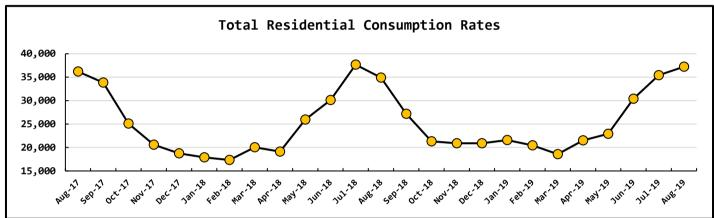


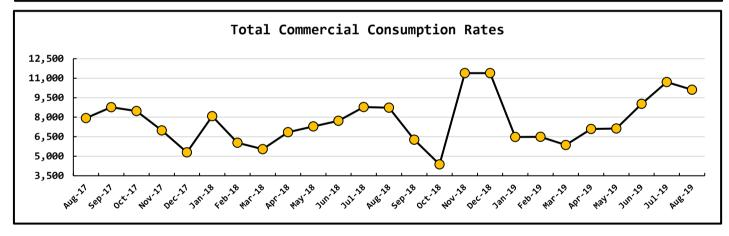
Page 1 of 6 10/09/2019

			Booster System Data			
August,2019		No	orth Wellfield Booster High	915	gr	
		N	North Wellfield Booster Low	0	gį	
		North	Wellfield Booster Average	120	gi	
		Sc	outh Wellfield Booster High	1514	gı	
		9	South Wellfield Booster Low	0	gi	
		South	Wellfield Booster Average	144	gi	
		No	orth Wellfield Booster High	77	p	
		N	North Wellfield Booster Low	0	p	
		North	Wellfield Booster Average	62	р	
		Sc	outh Wellfield Booster High	82	p	
		9	South Wellfield Booster Low	41	р	
		South	Wellfield Booster Average	62	р	
Data Period		Well Field Data				
August,2019			North Wellfield Total	5.7237	n	
			South Wellfield Total	6.5431	r	
Data Period			Acco	unts Data		
August,2019			Residential Base Rate	111,283		
			Residential Consumption	37,253		
		_	Commercial Base Rate	8,134		
Residential Accounts	2,644	<u>e</u> a	Commercial Consumption	10,107		
		0.0	Fire Flow Rate	1,024		
Commercial Accounts	102	<u>e</u> a	FIRE Flow Rate			
	102 4	_ _ еа _	Backflow Assembly Rates	184		
Commercial Accounts		_				
Commercial Accounts Fire Flow Accounts	4	_ _ еа _	Backflow Assembly Rates	184	•	
Commercial Accounts Fire Flow Accounts	4	_ _ еа _	Backflow Assembly Rates Surfside Contract	184 5,454	•	

Page 2 of 6 10/09/2019



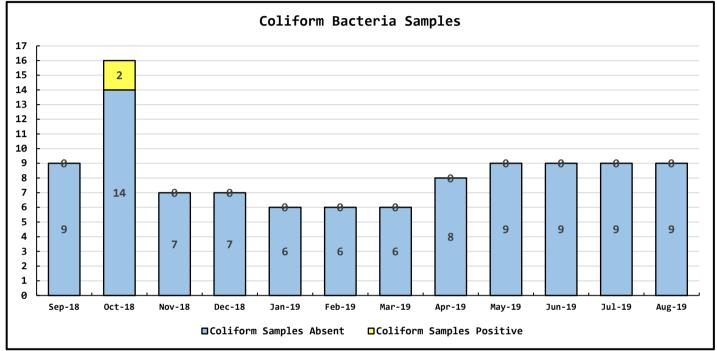


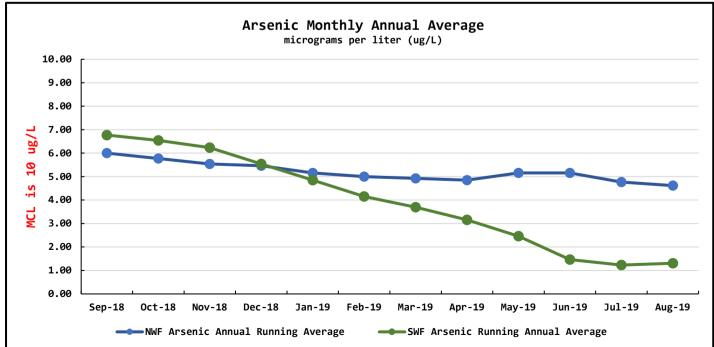


	ns Data	Operation	Data Period	
еа	279	Past Due Accounts	August,2019	
ea	27	Properties with Liens		
еа	6	Accounts Locked Off		
еа	32	Water Main Locates		
еа	0	Water Quality Complaints		
еа	65	Customer Service Calls		
еа	1	Customer Valves Installed		
еа	2	New Services Installed		
_		-		

Page 3 of 6 10/09/2019

Data Period	Water Quality Data			
August,2019	Coliform Samples Collected	9	еа	
	Coliform Samples Absent	9	еа	
	Coliform Samples Positive	0	ea	
	Coliform Sample Positive E. coli	0	ea	
	NWF Arsenic Annual Running Average	4.62	ug/L	
	SWF Arsenic Running Annual Average	1.31	<u> </u>	





Page 4 of 6 10/09/2019

General Manager's Report - September 2019

Bay Avenue Water Main Replacement Project

The project is complete. The Board needs to accept the project as complete and release retainage by resolution. Before the Board can take that action, Big River and their subcontractors need to file all required notices and affidavits with the Department of Labor and Industries and other State Agencies. Hopefully that will be before the end of the year.

Emond Easement Water Main Improvements

The crew has not finished the project this yet.

North Wellfield Treatment Plant

The NWF treatment plant is removing all contaminants to below the maximum contaminant levels (MCL).

South Wellfield Treatment Plant

The SWF treatment plant is removing all contaminants to below the maximum contaminant levels (MCL)

Water Main Breaks

The District experienced a water main break on Monday August 26, 2019 at 5:25 AM. It appears the main break had been running for over an hour before we got the call. The main break was on 274th near the intersection of Vernon Avenue. It was near the July main break. The cause of the main break appears to be pipe fatigue due to age. The pipe was asbestos Cement (AC) pipe installed more than 50 years ago. We replaced 60 feet of the aging AC pipe with C900 PVC pipe. The District should consider replacing all the AC pipe on 274th in the near future.

Due to this main break, I am investigating the cost of upgrading our telemetry to include high-flow and low-pressure alarms.

NWF Booster House

The North Wellfield Booster House experienced a leak in the distribution pipe (6-inch) underneath the floor slab. Water was coming up along an electrical conduit that penetrates the floor. This kind of water leak can be very costly. If the water main under the slab suffered a large rupture the entire building could be lost. Therefore, we ordered parts to reroute the distribution line through the wall instead of under the concrete floor. The work is complete and the NWF Booster station is back online. A technician has been scheduled to service the pressure reducing / sustaining valve. The total cost of the repair, when complete, will be over \$10,000.

Page 5 of 6 10/09/2019

The NWF Booster House still has the 12-inch suction line located under the concrete floor. The suction line is the same age as the distribution line. I have asked our engineer to investigate the cost of replacing the NWF Booster House along with funding sources.

